

TRANSITION ACTIVITIES

6t07

LVC Transition 2021

1. INTRODUCTION TO LVC

Welcome to Linton Village College

https://www.google.com/maps/place/Linton+Village+Colle ge/@52.0989204,0.2686513,458m/data=!3m2!1e3!4b1!4 m5!3m4!1s0x47d863f165ab8589:0x597048446841bc66!8 m2!3d52.0989171!4d0.27084

https://www.loom.com/share/1e9c15d962eb40278232d2a 84fd4640f

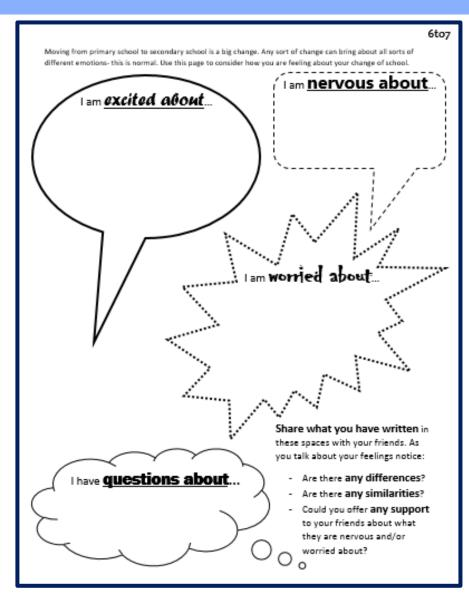
1. INTRODUCTION TO LVC

After watching the LOOM (ppt audio), can you answer the following questions?

- 1. Where can you socialise with your friends (inside)?
- 2. Where can you socialise with your friends (outside)?
- 3. Is there a year 7 only area of the College?
- 4. Where can you buy food?
- 5. What is the Support Hub?
- 6. What is the Learning Hub?
- 7. What new types of subjects/classrooms are you excited about?

2. FEELINGS

- Complete this activity to see how you are feeling about moving to secondary school...
- If you have any questions, post them here:
- https://padlet.com/shahlamata razzo/nm1pn5euo38v4ym6



3. MAP INTRODUCTION

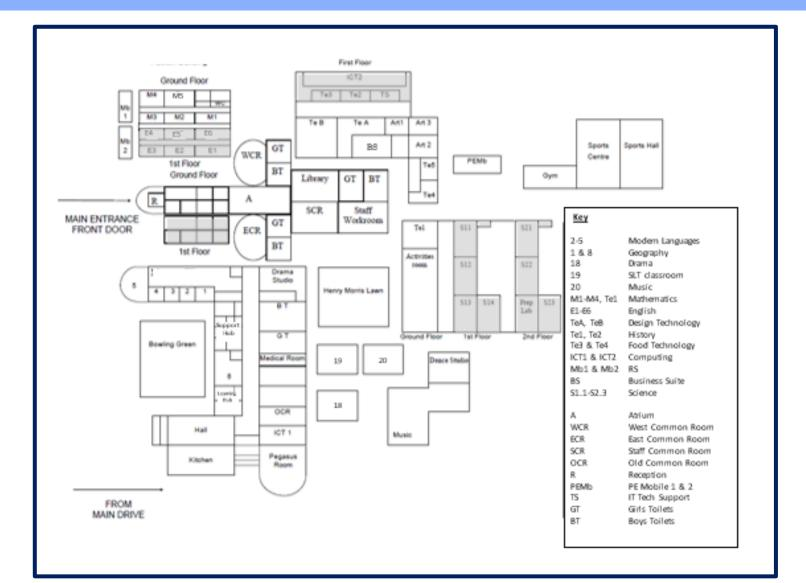
- Look at the map and key. The key will help you to understand the different room codes or names.
 Some rooms do not need a key as they are labelled by their title, for example: Sports Hall.
- 2. Choose different colours for different subjects and colour in the map. This will help you to see where different subjects are taught in the College. The Atrium, West Common Room, East Common Room and Hall are all social spaces so could be one colour.

3. MAP INTRODUCTION

After you have completed the timetable activities, you could return to the map and complete these harder tasks:

- 3. Using Mia's timetable, can you follow her lessons on the map choosing the best routes.
- 4. Using Harry's timetable, can you follow his lessons on the map choosing the best routes.

4. MAP



5. TIMETABLE INTRODUCTION

- Week One and Week Two
- Lessons are referred to as 'periods'
- One lesson/period is an hour long
- There are five lessons/periods in a day
- Timetable contains subject, teacher initials and room

PERIOD	MON1
1	Geography CPA 3
2	Science NS S1-2
3	Maths RW M4
4	English JFI E3
5	PE KL

6. MIA'S TIMETABLE

Mia's Timetable

.

PERIOD	MON1	TUES1	WED1	THURS1	FRI1
		Tutor Time	e 8:30am – 8:50an	n	
1	Geography	Computing	History	Drama	Spanish
	CPA 3	PW IT2	RD 2	LT DR	EFS MB1
2	Science	Spanish	Music	Art	Mathematics
	NS S1-2	EFS MB1	MU 20	JMC AR1	MP TE1
	Break Time 10:50am – 11:15am				
3	Maths	RS*	Maths	DT++	English
	RW M4	CS 8	MP TE1	HCR AR2	ECR L1
4	English	Mathematics	PE	Geography	DT
	JFI E3	MP TE1	KL	CPA 3	HCR TE1
Lunch Time 1:15pm – 2:05pm					
5	PE	PE	Dance	Science	English
	KL	KL	CW	NS S1-2	ECR L1

PERIOD	MON2	TUES2	WED2	THURS2	FRI2
		Tutor Time	e 8:30am – 8:50an	า	
1	Maths	RS	English	Geography	Computing
	RW M4	CS 8	ECR L1	CPA 3	PW IT2
2	Science	Spanish	Food Tech	Drama	Science
	NS S1-2	EFS MB1	LJ TE4	LT DR	NW S1-4
	Break Time 10:50am – 11:15am				
3	PE	Science	Music	History	Spanish
	KL	NS S1-2	MU	RD 2	EFS MB1
4	Spanish	English	History	Food Tech	Art
	EFS L1	ECR L1	RD 2	LJ TE4	JMC AR1
	Lunch Time 1:15pm – 2:05pm				
5	English	DT	Maths	Science	English
	ECR L1	HCR AR2	RW M4	NS S1-2	JFI E3

*RS = Religious Studies **DT = Design Technology

7. HARRY'S TIMETABLE

Harry's Timetable

PERIOD	MON1	TUES1	WED1	THURS1	FRI1
		Tutor Time	e 8:30am – 8:50an	า	
1	Maths	Science	Maths	English	Maths
	AW M1	GP S2-1	AW M1	JPR E5	AW M1
2	History	Art	Geography	PE	Food Tech
	KM TE2	HCR AR2	LG 1	SKe	IS TE5
	Break Time 10:50am – 11:15am				
3	Science	English	DT	Drama	French
	GP S2-1	JPR E5	IS TEA	LT DS	AK 3
4	PE	French	Dance	French	RS
	SKe	AK 3	CW DS	AK 3	FC TE2
	Lunch Time 1:15pm – 2:05pm				
5	English	Music	English	Computing	Science
	JPR E5	HJ 20	JPR E5	SFo IT2	GP S2-1


PERIOD	MON2	TUES2	WED2	THURS2	FRI2
		Tutor Time	e 8:30am – 8:50an	า	
1	English	Maths	Maths	English	Art
	JPR E5	AW M1	AW M1	JPR E5	HCR AR2
2	Science	DT	Science	History	DT
	GP S1-4	IS TEA	GP S1-4	KM TE2	IS TEA
	Break Time 10:50am – 11:15am				
3	Computing	Science	PE	RS	Food Tech
	JFo IT2	GP S1-4	SKe	FC MB1	IS TE5
4	Geography	French	Geography	Maths	French
	LG 8	AK 3	LG 8	AW M1	AK 3
	Lunch Time 1:15pm – 2:05pm				
5	History	Drama	English	Music	PE
	KM TE2	LT DS	JPR E5	HJ 20	SKe

*RS = Religious Studies **DT = Design Technology

Things that make me a great friend	Things I look for in a friend	Things to avoid in a friend

Words and ideas that will help you with the above:

- 1. Calm, caring, kind, good listener, funny, confident, cheerful, understanding, responsible, thoughtful
- 2. Someone who enjoys the same things, shares similar interests
- 3. Arrogant, rude, selfish, thoughtless, unkind, someone who ignores you or ignores you sometimes, jealousy



 Your primary school friends are leaving you out. 	2. None of your primary school friends are on your bus. There are other year 7 children on your bus but you don't know them yet.
3. You notice another year 7 who is always alone.	4. There is another year 7 in your class who you have a feeling you would get on with really well. You don't know them yet.
5. Lots of people in your class are communicating on Instagram and Snapchat. Your parents will not let you have these apps as you are not 13.	6. You have been invited to a birthday party of one of your new friends. You are not sure if you will know many people there.
7. You notice that some year 7s are leaving another person out- on purpose.	8. You are finding it difficult to see your friends at lunchtime.

TOP 10 TIPS FOR HEALTHY FRIENDSHIPS

- 1. Be caring and kind towards other people
- 2. Be open minded (don't judge others)
- 3. Be a good listener
- 4. See things from other people's perspective
- 5. Be yourself
- 6. Try out new things (clubs)
- 7. Be prepared to make an effort towards other people
- 8. Be supportive
- 9. Be respectful
- 10. Let an adult know if you are worried about something

PROBLEM ONE	SOLUTION ONE
After dinner you decide to pack your	
bag ready for the next day. As you sit	
in your bedroom looking at your	
rucksack you realise that you have	
forgotten what week it is so don't	
know what books you will need for	
tomorrow's lessons	

PROBLEM TWO	SOLUTION TWO
In tutor time you realise that you have	
forgotten your PE kit. You have it last	
lesson, period 5	

PROBLEM THREE	SOLUTION THREE
At the changeover of lessons you and	
a couple of new friends get lost. No-	
one has any idea where they are and	
the map doesn't seem to be helping.	
As time passes, everyone is	
panicking	

PROBLEM FOUR	SOLUTION FOUR
You are finding lunchtimes hard. Despite looking for your old primary	
school friends, you often cannot find	
them. This makes lunchtime seem	
very long and you are beginning to	
dread it	

PROBLEM THREE	SOLUTION THREE
At the changeover of lessons you and	
a couple of new friends get lost. No-	
one has any idea where they are and	
the map doesn't seem to be helping.	
As time passes, everyone is	
panicking	

PROBLEM FOUR	SOLUTION FOUR
You are finding lunchtimes hard. Despite looking for your old primary	
school friends, you often cannot find	
them. This makes lunchtime seem	
very long and you are beginning to	
dread it	

PROBLEM FIVE	SOLUTION FIVE
At break-time you notice another year	
7 student on their own looking sad	

PROBLEM SIX	SOLUTION SIX
You are feeling overwhelmed with the	
amount of homework that is being	
set. You felt quite confident at	
primary school and now you are	
feeling that you are not coping and	
everyone else is	

10. ALL ABOUT ME

Please use this page to tell your tutor (who you will see every morning from 8:30am - 8:50am) all about you and then bring it with you on your first day at LVC. Use pictures, words and/or photographs! Decorate the page as you wish! The aim is to make it all about you! Colour in the stars too!

